

Multicast Delivery

- How to send one thing to many

- Resource discovery

Reasons for Multicast

- Efficient multipoint distribution

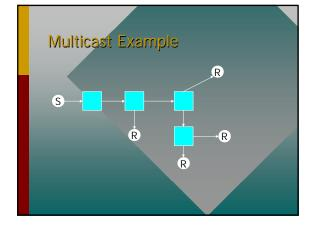
- search for resources/services among those servers that provide the service

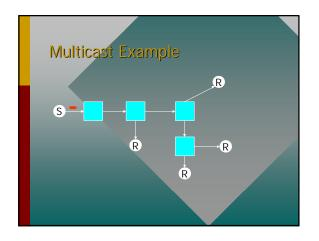
Why not just "Machine Gun"?

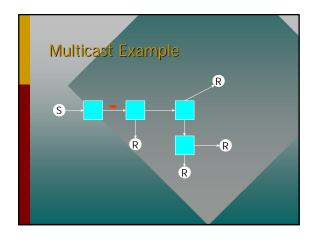
- Machine gun: send same thing to each
- burdens source with re-sending to each
- ----> does not scale

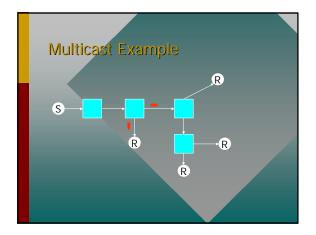
Multicast Delivery

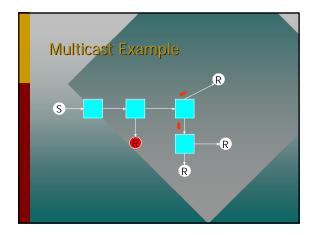
- Efficient one-to-many ("multipoint")
- - avoids duplication/poor use of bandwidth
 - sender need not know about receivers

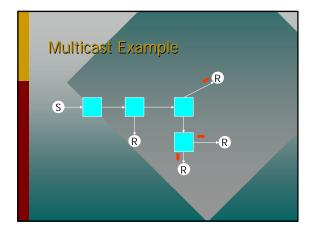


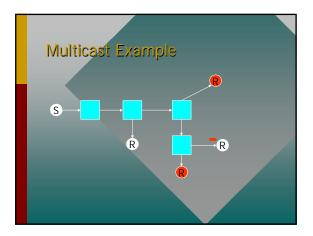


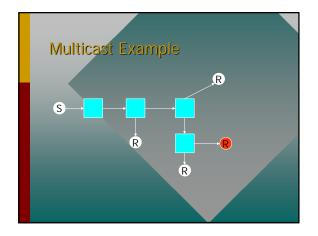












IP Multicast Model

- S. Deering & D. Cheriton, 1990
- Idea: take IP best effort service model and extend with efficient multipoint delivery
- Now part of IETF standards [RFC1112]

The **MBONE**

- Since about 1992, a collection of multicast-capable "islands" interconnected by the general Interne
- Uses IP-in-IP "tunneling" to bridge these islands across non-multicast-capable Internet backbone
- Used for audio/video sessions (e.g. NASA space shuttle, IETF meetings, radio, etc)

IP Multicast Details

- Receivers join *host groups*, identified by multicast IP address
- Multicast (group) addresses use the IP class D address space [prefix 1110; range 224.0.0.0 - 239.255.255.255]
- Senders are not directly aware of receivers, and need not be group members

IP Multicast Model [2]

- Joining multicast groups is performed by the receivers (*receiver initiated join*)
- Dynamic join/leave semantics
- No restriction on number of receivers, no explicit set-up at sender
- No synchronization or end-to-end negotiation; relies on network forwarding

How to Construct?

- LAN multicasting already understood:
 - interface subscriptions
 - bridges forward all multicast traffic
 - spanning tree provides loop avoidance
- How to extend to Internet (including LANs) in an efficient way? First review layer 2 multicasting...

Link Layer Multicast

- For Ethernet, each vendor prefix is 3 bytes long, leaving 3 extra bytes for station addresses (16,777,216 stations)
- The low-order bit of the first byte indicates a multicast address if '1' (note that Ethernet transmits bytes from loworder bit to high-order bit)
- Each prefix is really 2x(2^24) addresses

Ethernet Multicast Addresses

- Each vendor prefix includes 2^24 multicast addresses
- 2^47 multicast addresses total [1/2 are global, half local based on "global" bit]
- Each interface can "subscribe" to as many as it is directed to (by software)
- How to store 2^46 global addresses?

Ethernet Multicast Addresses

- Too many possible multicast subscriptions to store in cheap Ethernet hardware. Approaches:
 - full promisc or multicast promisc (bad)
 - use a "hash filter" (with collisions) to ind group subscriptions
 - only store a few which perfectly match

Ethernet Receive Filter

- Perfect matches: chip has room for a few addresses (e.g. 16 DEC Tulip), either unicast or multicast, if not many subscriptions, all is perfect
- Hashing scheme:
- compute H(dest MAC address), where $0 \le H(\cdot) \le n$
- if multicast_bit_vector[H()] is '1', accept
- n is often 64 (512 for DEC Tulip)

Implications of Filtering

- Receiving stations may receive traffic not destined for them:
 - if received using hash, generally requires
 - note that network-layer filtering may still be
- Poor performance
 - poor filtering burdens host with interrupts/filtering

IANA's OUI Assignment

- The Internet Assigned Numbers Authority (ISI) owns OUI 00-00-5E
- To support IP multicast, IANA provides the first 1/2 of its multicast address space (23 bits worth):

01-00-5e-00-00-00 to 01-00-5e-7f-ff-ff

Layer 2 IP Multicast Mapping

- IANA provides 2^23 = 8,388,608 linklayer multicast addresses
- IP class D address [prefix 1110] provides for 2^(32-4) = 268,435,456 groups
- Cannot simply use IP group address in low 28 bits of layer 2 address (simple)
- So, use a non-unique encoding...

Non-Unique Multicast Addresses

- Take low-order 23 bits of IP group address, use as low-order 23 bits for Ethernet multicast address, using 01:00:5e (plus one 0-bit) as prefix
- 32 groups share same layer 2 address
- Example: group address 224.9.12.3 – MAC address 01:00:5e:09:0c:03

Multicast Address Overlap

- So, 32 groups share address:
 224.9.12.3 <--> 01:00:5e:09:0c:03
 224.137.12.3 <--> 01:00:5e:09:0c:03
 225.9.12.3 <--> 01:00:5e:09:0c:03
 - -225.137.12.3 <--> 01:00:5e:09:0c:
 - -...
 - -239.137.12.3 <--> 01:00:5e:09:0c:03

IP Address Filtering

- IP software must perform address filtering to remove packets with group addresses it is not subscribed to
- IP layer and MAC layer group subscriptions are controlled by software
- IP filtering needed even with perfect MAC layer filtering!

Joining Groups

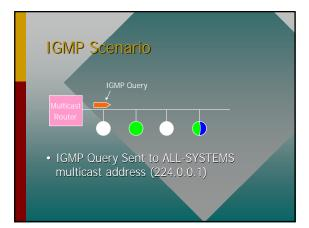
- Join requests (from applications) result in adjusting local IP address filter and local MAC filter
- Also, a nearby multicast router must be informed that there is interest in the group


Multicast Routers

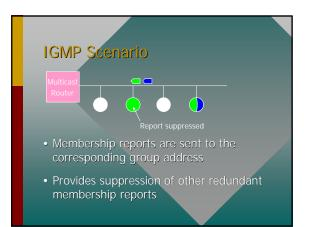
- Provide for routing of IP multicast datagrams
- May be separate from conventional routers
- Run multicast-capable routing protocols, and look for membership requests from hosts using the IGMP protocol

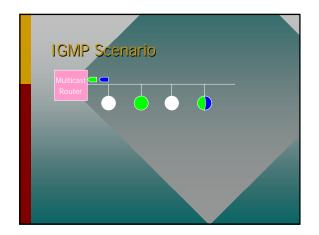


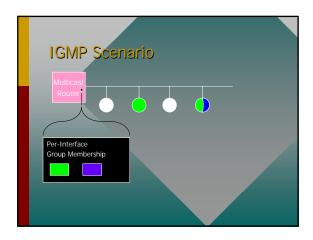
- Logically part of IP module (as ICMP)
- Used between hosts and multicast routers to establish interest in multicast groups
- Query/response architecture where routers send queries and hosts respond
- All messages use TTL scoping of TTL=1











Operational Details

- Multicast routers send periodic general queries (default 125 secs) to ALL-SYSTEMS.MCAST.NET (224.0.0.1)
- Host receiving queries each set a random timer on [0..maxresponse] before sending reports; default 10 secs
- If another report is observed during delay interval, report is suppressed

Joining and Leaving

- During a join, host transmits an unsolicited membership report for joined group
- When leaving, host transmits sends a leave message to ALL-ROUTERS (224.0.0.2) group [other hosts don't care if one leaves, so don't bother them]
- Router can then send group-specific query to check for final members

IGMP Message Format

. Group Address

- Type: 0x11 = Membership Query

 general (ALL-SYSTEMS), group address zero
 group-specific, multicast to group address
- Type: 0x16 = Membership Report (v2)
- Type: 0x17 = Leave Group
- MRT: max bound on report range (.1sec)

Internet Multicasting

- IGMP gives us local IP multicast
- How to extend across Internet?
- Two obvious ideas:
 flooding (copy to all egress links)
 modification of bridge Spanning Tree

Flooding

- Router keeps copy of last packet seen
- If a new one arrives, send a copy out all but receiving interface
- Does not scale well
 - large number of duplicate packets
 - uses all available paths
 - inefficient use of router memory

Spanning Tree Extensions

- Better approach than flooding:
 - one active path between any 2 routers
 - will not loop, will reach everyone
- Problems:
 - tends to centralize traffic over a few links (the ones on the ST)
 - may not provide most efficient path between each sender to all receivers