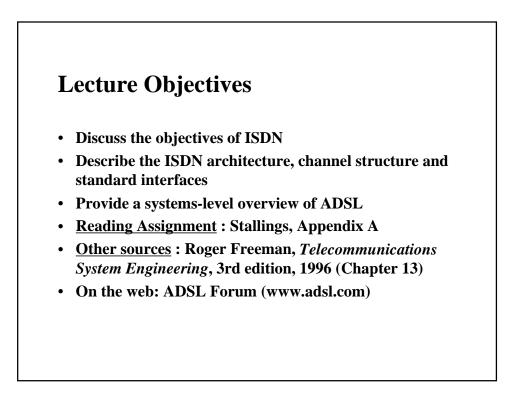
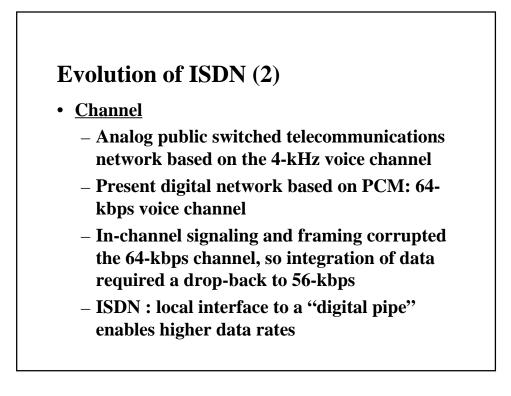
# Integrated Services Digital Network (ISDN)

Luiz A. DaSilva ECpE 4614 - Telecommunication Networks Virginia Tech



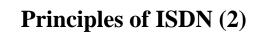
## **Evolution of ISDN (1)**

- Integration
  - Before WWII, integration of telegraph/telex and voice
  - More recently, integration of fax and voice
  - ISDN objective: integrate digital voice, 64kbps data, telex, fax, slow-scan video
  - Broadband ISDN (BISDN): all of the above plus video, multimedia, ...

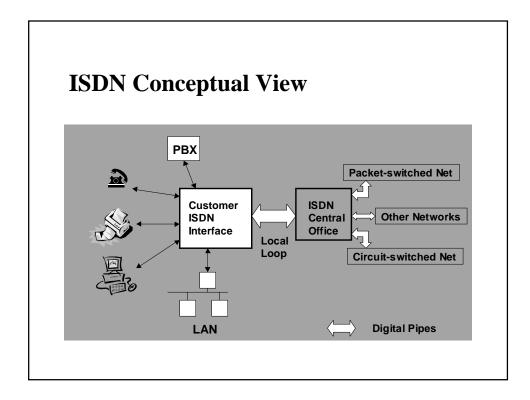


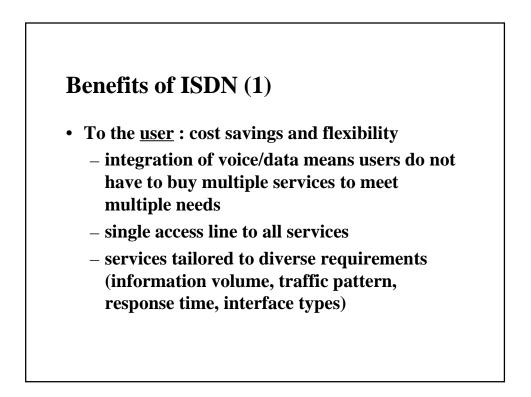
## **Principles of ISDN (1)**

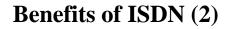
- <u>Support of voice and non-voice applications in</u> <u>the same network</u>
  - interfaces and data transmission facilities standardized by ITU-T
- <u>Switched and non-switched connections</u>
  - packet & circuit switching, leased lines
- <u>64-kbps channel</u>
  - chosen because at the time was the standard rate for digitized voice



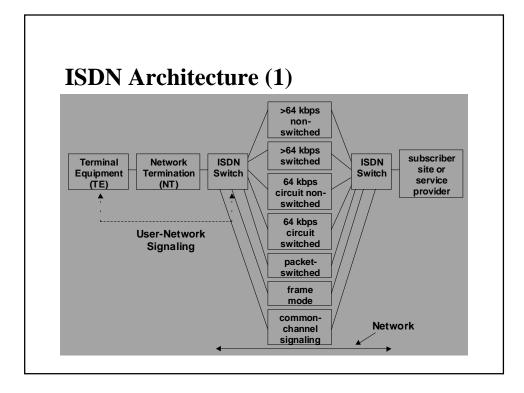
- Layered protocol structure
  - mapped into OSI model (advantages in utilizing existing standards as well as in developing new ones)
- Variety of configurations
  - according to specific national situations & state of technology





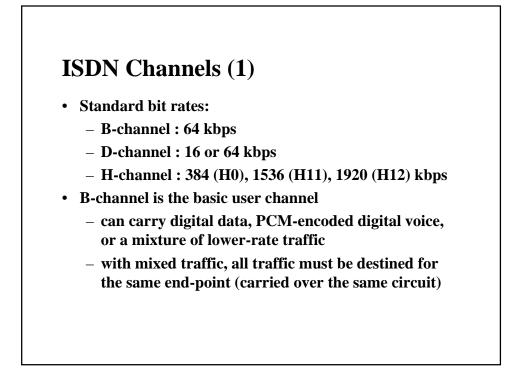


- To network providers
  - standards support universality and larger potential market for services, drive down equipment costs
- To manufacturers
  - larger potential market, economies of scales
  - standards decrease risk of obsolescence
- To enhanced service providers
  - simplified user access



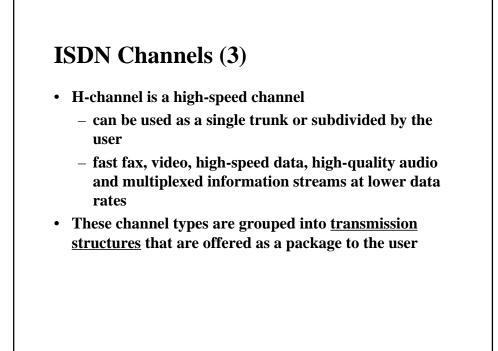
#### **ISDN** Architecture (2)

- Circuit-switched capabilities : 64-kbps
- Non-switched capabilities : 64 kbps dedicated link, higher data rate provided by BISDN
- Switched capabilities : > 64 kbps switched connections using ATM as part of BISDN
- Packet-switching capabilities : as provided by other data networks
- Frame-mode capabilities : supporting frame relay
- Common-channel signaling capabilities : used to control the network and provide call management. Internal to the network, SS7 is used.



#### **ISDN Channels (2)**

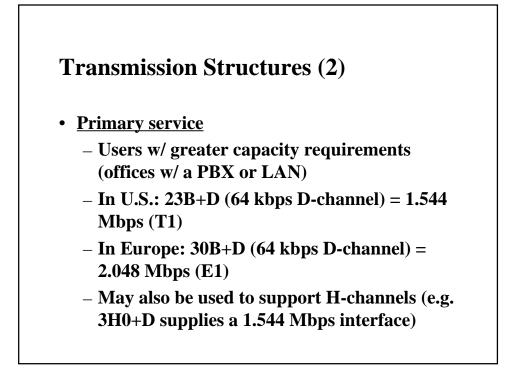
- B-channel (continued)
  - supports circuit-switched, packet-switched (exchange of data via X.25) and semipermanent connections
  - in the case of circuit-switched connections, commonchannel signaling is used
- D-channel is dual-purpose
  - carries signaling information to control circuitswitched calls on B-channel
  - may be used to carry low-speed data applications (e.g., videotex, telemetry)

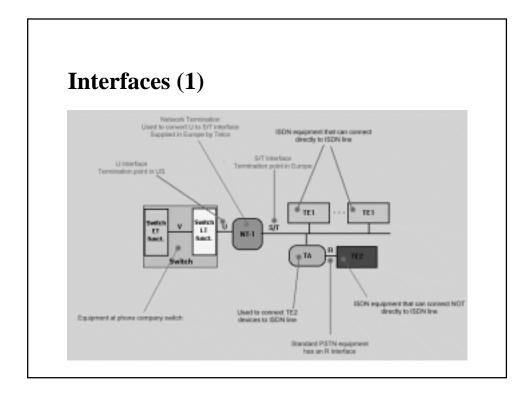


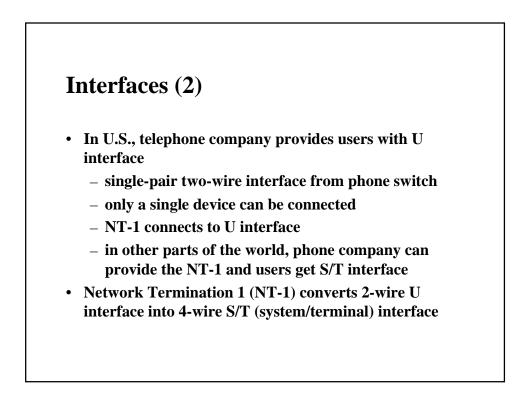
# **Transmission Structures (1)**

#### • Basic access

- Intended to meet the needs of individual users (residences, small offices)
- Composition: 2B+D (16 kbps D-channel) + synchronization and framing = 192 kbps
- Most existing two-wire local loops can support this interface

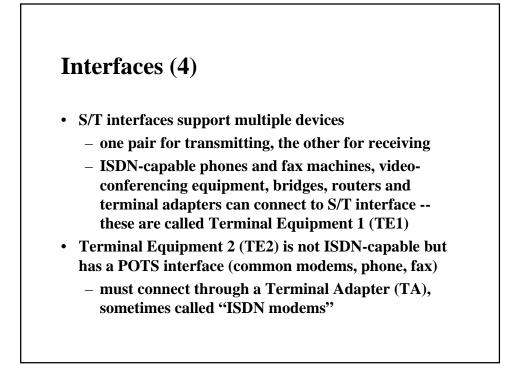


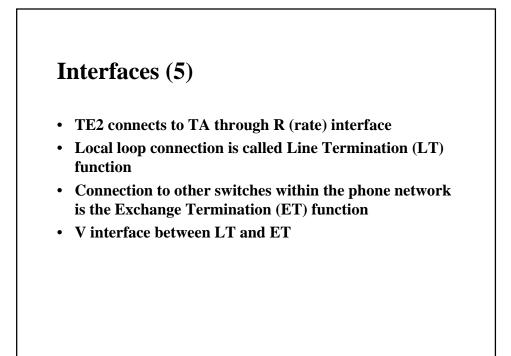


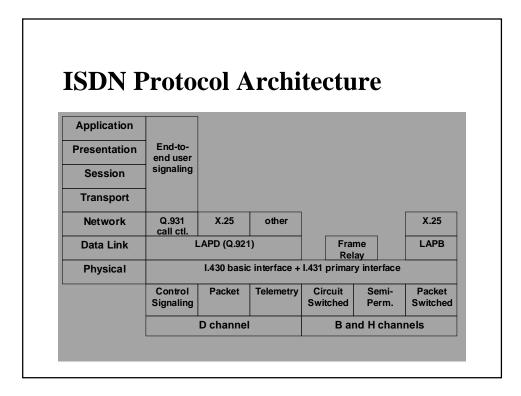


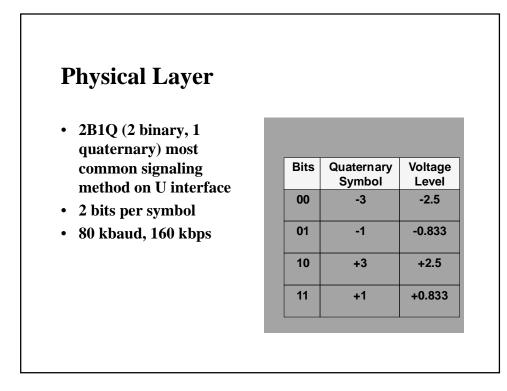
#### **Interfaces (3)**

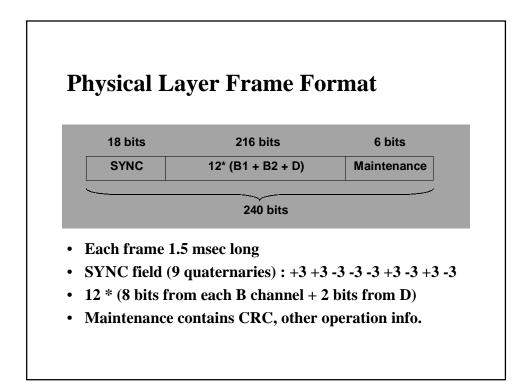
- Network Termination 1 (NT1)
  - physical and electrical termination on user's premises (OSI L1)
  - line maintenance, multiplexes several channels (synchronous TDM), supports multiple devices (multidrop)
- Technically, need an NT2 device to convert T into S
  - layers 2/3 functions
  - usually NT2 integrated into other ISDN devices









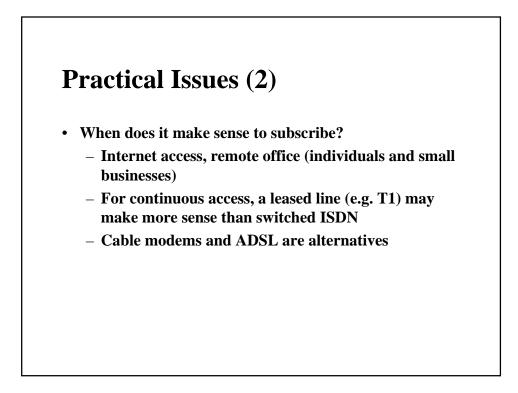


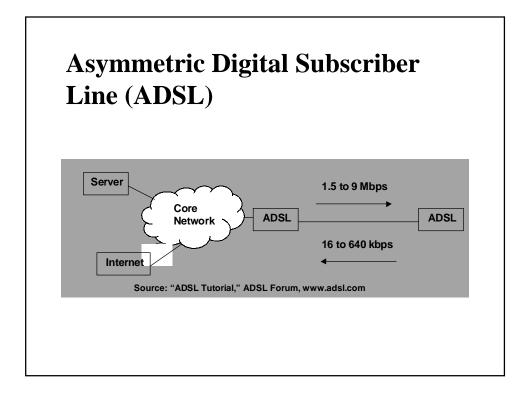
# Link Access Protocol - D Channel (LAPD)

- Layer 2 protocol
- Almost identical to LAP-B used w/ X.25 (based on HDLC)
- Provides unacknowledged information-transfer service (unnumbered frames, error detection to discard frame but no error control or flow control) and acknowledged information transfer

# **Practical Issues (1)**

- Not available everywhere (typically, must be within 18,000 ft of the telephone company equipment that services you)
- Pricing (typical):
  - Installation charge (one-time)
  - Recurring monthly charge
  - Usage charge (typically a couple of cents per minute)





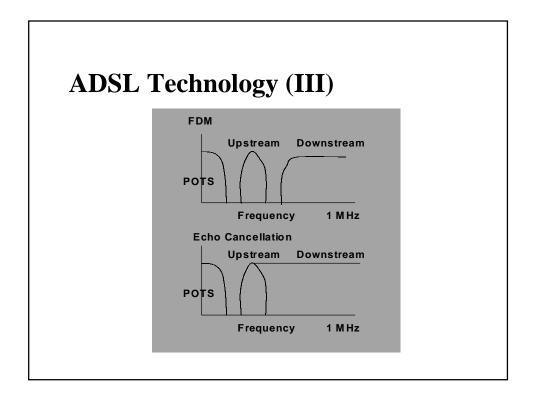
# Asymmetric Digital Subscriber Line (ADSL)

- Physical layer transmission protocol (new modem technology)
- Converts existing twisted-pair telephone lines into access paths for multimedia and high speed data communications
- Three information channels
  - high speed downstream channel
  - medium speed upstream channel
  - POTS or ISDN channel

ADSL Technology (I)			
	<u>Downstream Be</u>	arer Channels	
	n x 1.536 Mbps	1.536 Mbps 3.072 Mbps 4.608 Mbps 6.144 Mbps	
	n x 2.048 Mbps	2.048 Mbps 4.096 Mbps	
Duplex Bearer Channels			
	C Channel	16 kbps 64 kbps	
	Optional Channels	160 kbps 384 kbps 544 kbps 576 kbps	



- Data rates consistent with No. American and European digital hierarchies
- ADSL modems will accommodate ATM and IP
  protocols
- Downstream rates depend on length of copper wire, wire gauge, presence of bridge taps, etc.
- ADSL modems incorporate forward error correction





- 4 KHz region at the DC end of the band is split off for POTS
- FDM assigns separate bands for upstream and downstream data; downstream path is divided by TDM into several channels
- In echo cancellation, upstream and downstream bands overlap (same technique as V.34 modems)

### **ADSL Advantages**

- <u>Advantages</u> cost effectiveness to providers and added value to users
  - Less costly than fiber alternatives
  - "Always on" connectivity more convenient, enables remote office
  - Quality of connectivity is increased, enables new applications such as videoconferencing

# **ADSL Challenges**

- Seamless deployment (can expectations be met?)
- Greater emphasis on <u>user</u> requirements (the technology is not important to users, the applications it enables are)
- Speed and ubiquity of deployment will vary from region to region
- Competition from cable modems

#### **Lecture Summary**

- ISDN supports a wide range of voice and non-voice applications in the same network. It provides a range of services using a limited set of connection types and multi-purpose user-network interface arrangements. (From Recommendation I.120 - 1988)
- ADSL transforms ordinary phone lines into high-speed digital lines for fast Internet access, interactive multimedia applications, telecommuting, video on demand, etc. (From ADSL Forum)